

### A Year in the Life of the Cassini-Huygens Mission

### Kim Steadman & Trina Ray

Jet Propulsion Laboratory, California Institute of Technology



National Aeronautics and Space Administration Jet Propulsion Laboratory California Institute of Technology The year is 2010...

# 2010 in context...



(seen from Sun)

# **Science Planning**

- Distributed operations
  - Additional and more complex interfaces
  - Extensive collection of planning rules to enforce
  - Substantial investment in complying with ITAR restrictions
  - Remoteness and time zones
  - Small distributed team supporting a concurrent and overlapping and iterative uplink development process

#### **Distributed operations** • MAG Dual Technique Magnetometer Imperial College UVIS CDA Ultraviolet Imaging Spectrograph University of Colorado Cosmic Dust Analyzer Max Planck Institute ISS RPWS Imaging Science Subsystem Radio and Plasma Wave Science Space Science Institute University of Iowa CIRS Composite Infrared Spectrometer Goddard Space Flight Center RADAR Radio Detection and Ranging Instrument MIMI Magnetospheric Imaging Instrument Jet Propulsion Laborator Applied Physics Laboratory RSS Radio Science Subsystem Jet Propulsion Laboratory VIMS CAPS Cassini Plasma Spectrometer Visible and Infrared Mapping Spectrometer Southwest Research Institude University of Arizona INMS Ion and Neutral Mass Spectrometer

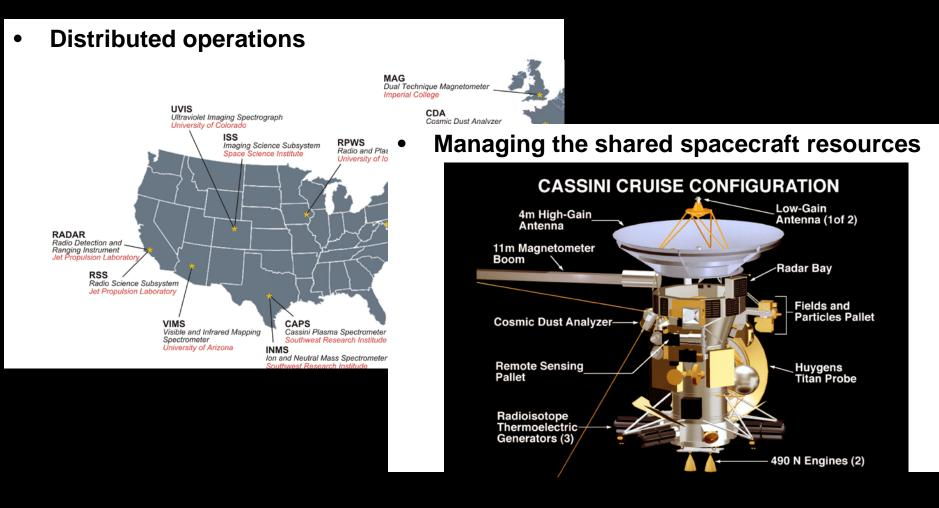
CDA

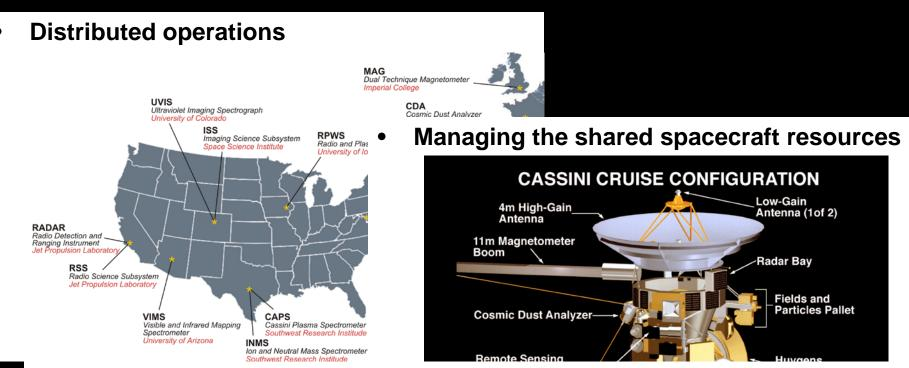
Cosmic Dust Analvzer

#### **Distributed operations** •

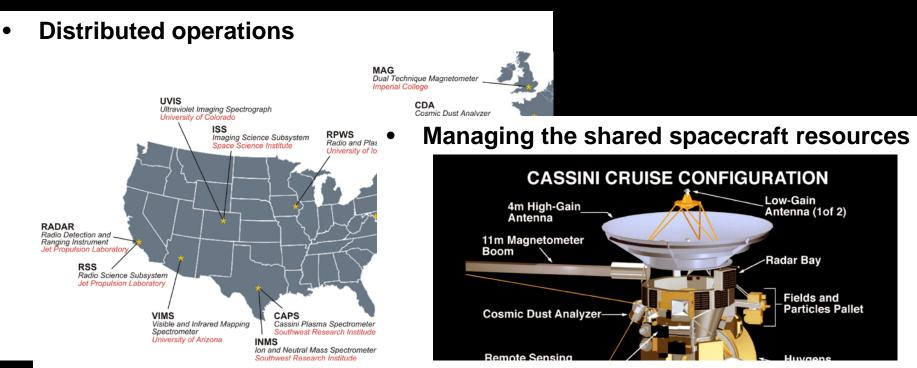


- Managing the shared spacecraft resources
  - Spacecraft pointing
  - Instrument data collection rates
  - Power
  - Solid-state recorder storage
  - **Deep Space Network scheduling**
  - **Reaction Wheels**

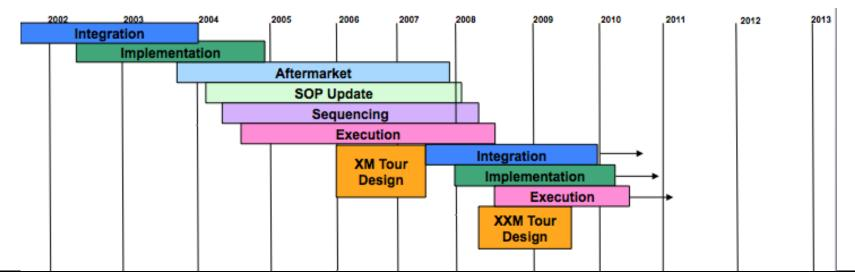




- Intense science planning
  - 12 science instrument teams
  - Competition for spacecraft resources
  - Consensus-building negotiations with science community
  - Long lead time required for planning
  - Science Teams are small teams supporting a concurrent and iterative uplink development process
  - Multi-disciplinary science objectives and opportunities




Intense science planning



#### SCIENCE - Titan's Science Objectives

The Science objectives of Titan include the following:

- Determine the most abundant elements, and most likely scenarios for the formation and evolution of Titan and its atmosphere.
- Determine the relative amounts of different components of the atmosphere



 Observe vertical and horizontal distributions of trace gases; search for complex molecules; investigate energy sources for atmospheric chemistry; determine the effects of sunlight on chemicals in the stratosphere; study formation and composition of aerosols (particles suspended in the atmosphere).

- Measure winds and global temperatures; investigate cloud physics, general circulation and seasonal effects in Titan's atmosphere; search for lightning.
- Determine the physical state, topography and composition of Titan's surface; characterize its internal structure.
- Investigate Titan's upper atmosphere, its ionization and its role as a source of neutral and ionized material for the magnetosphere of Saturn.
- Determine whether Titan's surface is liquid or solid, analyze the evidence of a bright continent as indicated in Hubble images taken in 1994.

	<u>CAPS</u>	<u>CDA</u>	<u>CIRS</u>	INMS	<u>ISS</u>	MAG	MIMI	RADAR	<u>RPWS</u>	<u>RSS</u>	UVIS	VIMS	<u>Huygens</u>
1.	~		~	~			~			~	~	~	~
2.	~		~	~	~		~			~	~	~	~
3.			~		~				~	~	~	~	~
4.			~		~				~	~	~	~	~
5.								~		~			~
6.	~			~		~	~		~	~	~		
7.								~		~			~

#### SCIENCE - Saturn

Saturn's science objectives are as follows:

- Determine the temperature field, cloud properties and composition of Saturn's atmosphere.
- Measure the planet's global wind field, including its waves; make long-term observations of cloud features to see how they grow, evolve and dissipate.
- Determine the internal structure and rotation of the deep atmosphere.
- Study daily variations and relationship between the ionosphere and the planet's magnetic field.



Saturn

- Determine the composition, heat flux and radiation environment present during Saturn's formation and evolution.
- 6. Investigate sources and nature of Saturn's lightning.

	<u>CAPS</u>	<u>CDA</u>	<u>CIRS</u>	<u>INMS</u>	<u>ISS</u>	MAG	MIMI	RADAR	<u>RPWS</u>	<u>RSS</u>	UVIS	VIMS	<u>Huygens</u>
1.			~		~					~	~	~	
2.			~		~					~		~	
3.			~			~			~	~		~	
4.	~					~	~		~	~	~		
5.	~		~		~					~	~	~	
6.					~				1				

#### SCIENCE - Rings

The science objectives of Saturn's mysterious rings are as follows:

- Study configuration of the rings and dynamic processes responsible for ring structure.
- 2. Map the composition and size distribution of ring material.
- Investigate the interrelation of Saturn's rings and moons, including imbedded moons.
- Determine the distribution of dust and meteoroid distribution in the vicinity of the rings.



Saturn's Rings

Study the interactions between the rings and Saturn's magnetosphere, ionosphere and atmosphere.

	<u>CAPS</u>	<u>CDA</u>	<u>CIRS</u>	<u>INMS</u>	<u>ISS</u>	MAG	MIMI	RADAR	<u>RPWS</u>	<u>RSS</u>	UVIS	<u>VIMS</u>	<u>Huygens</u>
1.			~		~	~				~	~	~	
2.	~	<	~	~	~					~	~	~	
3.	~	~	~		~					~	~	~	
4.		~			~				~			~	
5.		~	~		~		~	×	~		~	~	~

#### SCIENCE - Moons

The science objectives of Saturn's moons are as follows:

- Determine general characteristics and geological histories of Saturn's moons.
- Define the different physical processes that have created the surfaces, crusts or subsurfaces of the moons.
- Investigate compositions and distributions of surface materials, particularly dark, organicrich materials and condensed ices with low melting points.
- Determine the bulk compositions and internal structures of the moons.



Saturn's Icy Satellites

Investigate interactions of the moons with Saturn's magnetosphere and ring system.

	<u>CAPS</u>	<u>CDA</u>	<u>CIRS</u>	<u>INMS</u>	<u>ISS</u>	MAG	MIMI	RADAR	<u>RPWS</u>	<u>RSS</u>	UVIS	<u>VIMS</u>	Huygens
1.			~		~						~	~	
2.	~	~			~						~	~	
3.			~		~						~	~	
4.			~		~					~		~	
5.	~	~	~		~	~	~		~		~	~	

#### SCIENCE - Saturn's Magnetosphere Science Objectives

The science objectives of Saturn's magnetosphere are as follows:

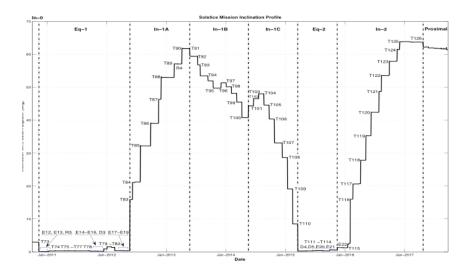
- Determine the configuration of Saturn's magnetic field, which is nearly symmetrical with Saturn's rotational axis. Also study its relation to the modulation of Saturn kilometric radiation - a radio emission from Saturn that is believed to be linked to the way electrons in the solar wind interact with the magnetic field at Saturn's poles.
- Determine the current systems, composition, sources and concentrations of electrons and protons in the magnetosphere.
- Characterize the structure of the magnetosphere and its interactions with the solar wind, Saturn's moons and rings.
- Study how Titan interacts with the solar wind and with the ionized gases within Saturn's magnetosphere.
- Investigate interactions of Titan's atmosphere and exosphere with the surrounding plasma.

	CAPS	<u>CDA</u>	<u>CIRS</u>	INMS	<u>ISS</u>	MAG	MIMI	RADAR	<u>RPWS</u>	<u>RSS</u>	UVIS	VIMS	<u>Huygens</u>
1.						~			~				
2.	~					~	~		~		~		
3.	~					~	~		~				
4.	~			~		~	~		~	~	~		
5.	~			~		~	~		~	~	~		



### Breaking up the Solstice Mission

#### 7 year extended mission

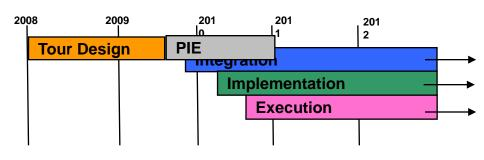


#### 37 Sequences ~ 2 month each



#### Over 800 Segments by discipline

(Rings, Saturn, Icy Satellites, Titan, Magnetosphere, and XDiscipline)





#### Tour Design (discipline)

- Maximize Science Opportunity

#### Integration (segment)

- Negotiate Best Science Compromise

#### Implementation (sequence)

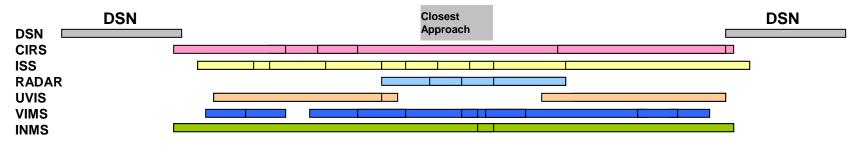
- Validate Basic Sequence Design

#### **Execution**

- in a good way

### **Example: Integrating a Titan flyby**

The integration process begins with multiple requests



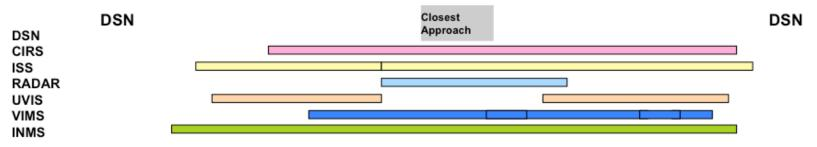
Negotiation takes place with scientists and a straw-man timeline is worked out.

Integrated Timeline	DSN	CIRS	ISS	VIMS	MAPS	RADAR	UVIS	DSN
Riders are added								
Ba	Based on the timeline, Power and Telemetry Modes are determined							

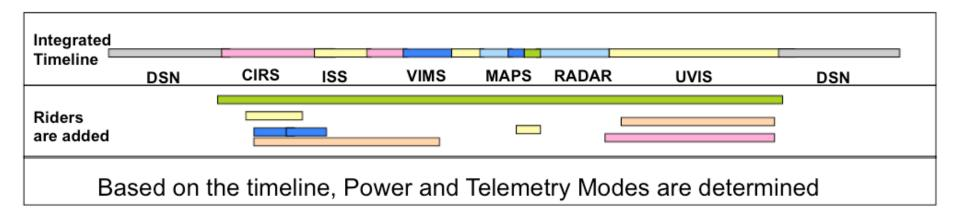
D. Equils Apr 2005 – modified by T. Ray 2011

### **Example: Integrating a Titan flyby**

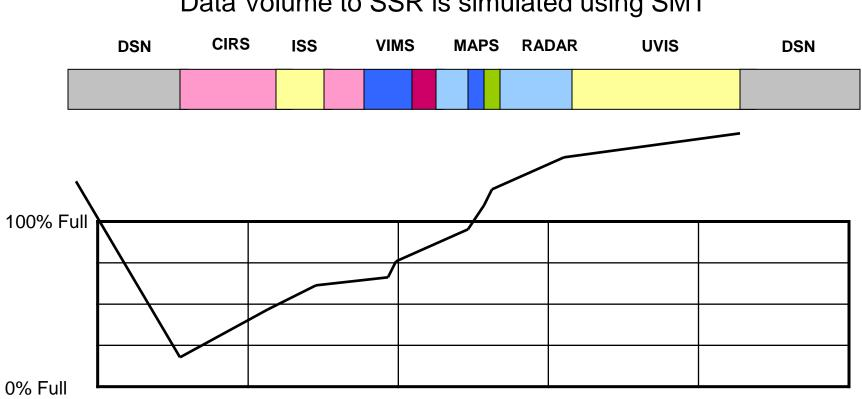
The integration process begins with multiple requests



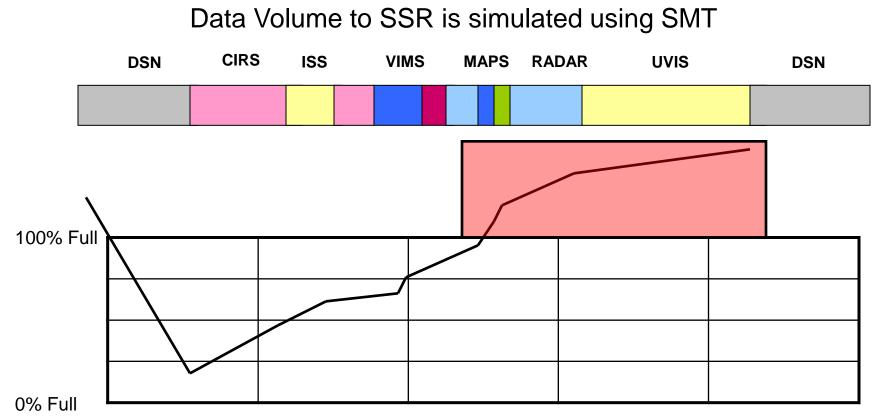
Negotiation takes place with scientists and a straw-man timeline is worked out.



D. Equils Apr 2005 – modified by T. Ray 2011



### Data Volume to SSR is simulated using SMT




SSR overruns are identified and data volume is cut

These steps are repeated until all issues are resolved.

# Sequence Implementation Process

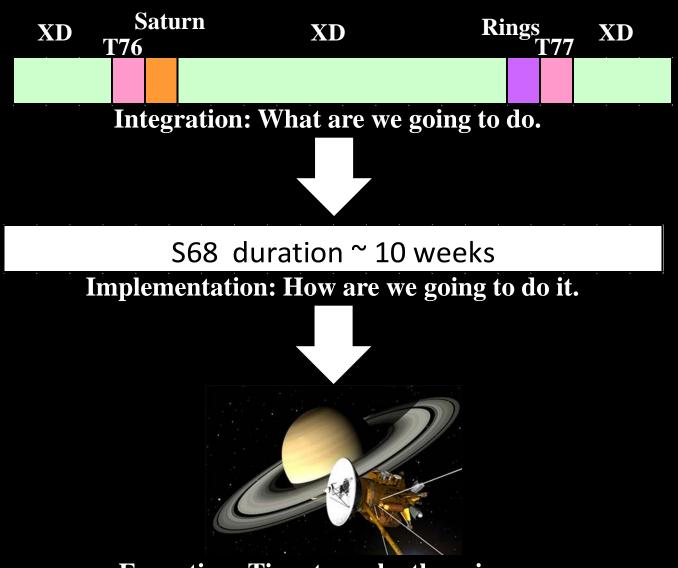
### Three things that make Sequencing hard...

- Some of the same things that make Science Planning hard
  - Small distributed teams at different time zones creating the commanding for 12 instruments that have to be merged
  - Complex Flight Rule checking and extensive validation and modeling of all key shared resources to make sure Science Planning got it right



- Aging spacecraft
  - RBOT
  - Decreasing Power
     Available (~667 W now)
  - Anomalies

- Intense Sequencing process
  - Rare and precious science opportunities lead to sequence complexity (dual playbacks, additional power modes, custom handoffs)
  - The process (even closer to execution) means that deadlines loom larger.
  - Concurrent sequence development (concurrent with planning and execution too)
  - Health and safety of the spacecraft on the line



**Execution:** Time to make the science.

### Sequence Implementation

Port 1	Port 2	Port 3	PSIV	FSIV
	22 week process	8		

- Port 1
  - Pointing designs finalized and checked for flight rule violations
- Port 2
  - Rider observations included. Flight rules checked, DSN negotiations begin, data volume allocations checked, RWA safety checks
- Port 3
  - Changes for RWA safety and DSN negotiations included, flight rules checked, Hydrazine use estimated. Full sequence.
- PSIV
  - Waivers approved, Flight rule checks. DSN negotiations finalized. Results in a safe flyable sequence.
- FSIV is used to correct health and safety violations.

# **Sequence Execution**

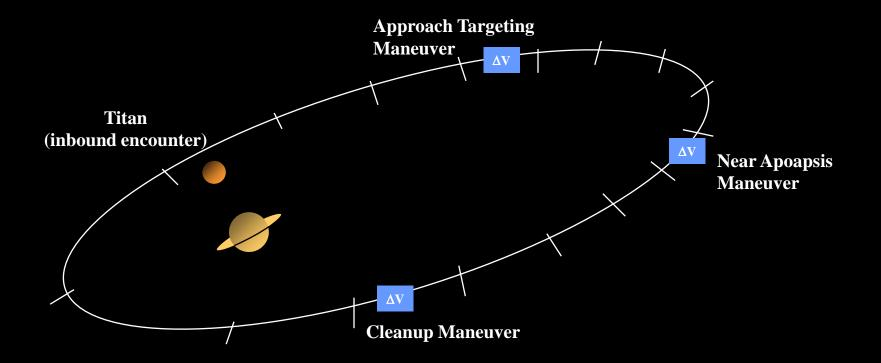
# **Tasks During Sequence Execution**

- Sequence Lead and Engineering Team
  - Monitor Spacecraft Health
  - Live Updates
  - Real Time Commands
    - For Engineering and Science
  - Real Time DSN changes/outages
  - Orbit Trim Maneuvers
  - Anomaly Response

### **Cassini Orbit Trim Maneuvers**

Three maneuvers per targeted encounter (206 planned for SM)

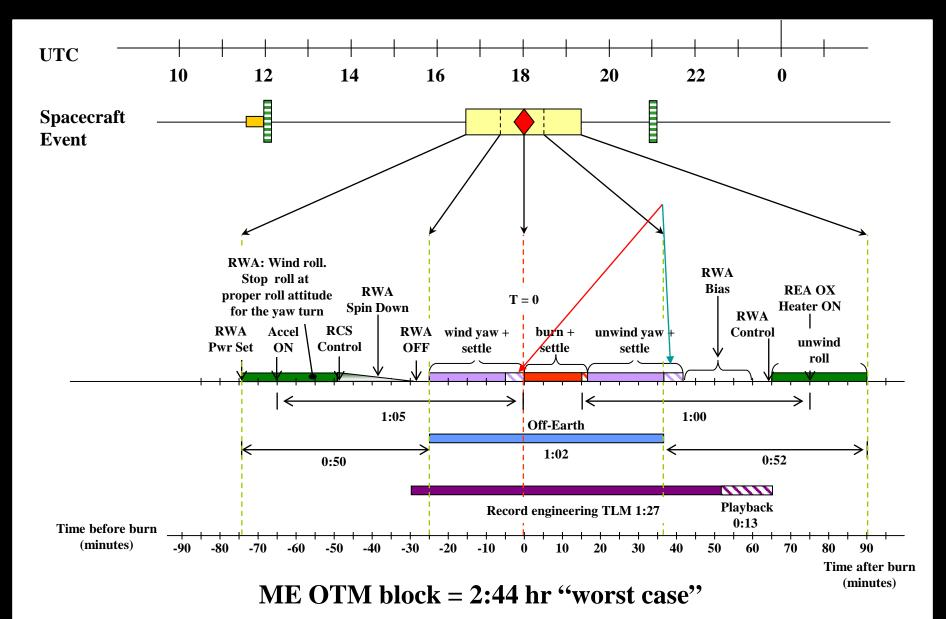
- Nine hour long primary and backup DSN passes reserved for each maneuver.
- opmode transitions for OTMs are placed in the background sequence during sequence development, all other commands have to be developed within days/hours of the maneuver.
- Maneuvers are executed during a single DSN pass.



### Cassini OTM Implementation and Execution

- Maneuver Design Team responsible for OTM generation.
  - Members from the Navigation team and Spacecraft Office
  - Navigation is responsible for designing the maneuver to keep the spacecraft on the planned trajectory
  - Spacecraft Office is responsible for building the block of commands that will perform the maneuver on the spacecraft, checking flight rules and managing the reaction wheel speeds.
- Maneuver Uplink Engineer
  - Verifies health and state of the spacecraft then uplinks maneuver
- Maneuver Monitoring
  - Systems engineer and subsystem leads monitor and record spacecraft telemetry during the maneuver and report a Quick Look to Project Management after maneuver
  - Science playback occurs before and after the maneuver during the DSN pass

# Sample Main Engine Maneuver Block



### 4 Month OTM Schedule


		00	tober 20	010			1			Nov	ember 2	2010					Dec	ember 2	2010		
М	Т	W	Т	F	S	S		М	Т	W	Т	F	S	S	М	Т	W	Т	F	S	S
				1	2	3		1	2	3	4	5	6	7			1	2	3	4	5
				274	275	276		305	306	307	308	309	310	311			269	336	337	338	339
4	5	6	7	8	9	10	1	8	9	10	11	12	13	14	6	7	8	9	10	11	12
277	278	279	280	281	282	283		312 265	313	314	773	316	317	318 266	340	341	342 <b>270</b>	343	344	345	346
11	12	13	14	15	16	17		15	16	17	18	19	20	21	13	14	15	16	17	18	19
284	285	286	287	288 264	289	290		319	320	321	322	323	324	<sup>325</sup> 267	347	348	349	350	<b>271</b>	352	353
18	19	20	21	22	23	24	1	22	23	24	25	26	27	28	20	21	22	23	24	25	26
291	292	293	294	295	296	297		326	327	328	329	330	331 268	332	354	En13	356	357	358 272	359	360
25	26	27	28	29	30	31		29	30						27	28	29	30	31		
298	299	300	301	302	303	304		333	En12						361	362	363	364	365		

			Ja	nuary 20	)11		
Ν	Λ	Т	W	Т	F	S	S
						1 273	2 2
3	3	<b>4</b> 4	5 5	<b>6</b> 6	7 7	8 8 274	<b>9</b> 9
1	0 0	11 (R3)	12 12	13 13	14 14 <b>275</b>	15 15	16 16
1	7 7	18 18	19 19	20 20	21 21	22 22	23 23
2		25 25	26 26	27 27	28 28	29 29	30 30
3 3							

JPL Holiday
JPL payday
JPL Friday Off
PSG

## When Things Don't Go As Planned

- Tuesday Nov 2, 2010 ~4pm
  - Engineers were loading new flight software onto the backup Attitude Control Flight Computer during a downlink pass.
  - Suddenly downlink from Cassini was lost
  - "That's not good."



# What do you do when your spacecraft stops talking to you?

• Don't panic



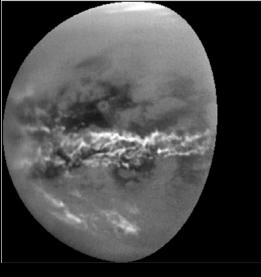
- Call an Anomaly Meeting
  - During the meeting, downlink was received (about an hour after it was lost)
  - Cassini was in safe mode
    - All non-essential systems are shut down and only essential functions such as thermal management, telecom and attitude control are active.
- Determine the state of the spacecraft
  - Send up commands needed immediately for subsystems and Instruments

# Recovery from Safe Mode


- Playback engineering data to determine what went wrong and what needs to be done to "fix" it.
- Mission Status Evaluated
  - What is necessary to stay on tour.
    - OTM256 executed on Nov 8<sup>th</sup>
  - What activities need to be accomplished prior to re-activating background sequence.
    - Load new flight software onto the backup Attitude Control Flight Computer
  - Upcoming science observations. (T73 Nov 11th, E12 Nov 30<sup>th</sup>)
- Recovery Plan created by Engineering and Science Planning
  - Decision was made to resume the background sequence at the start of the next sequence.


# Science (see CHARM Anniversary presentation)






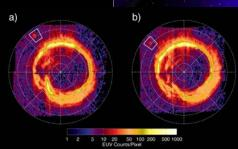


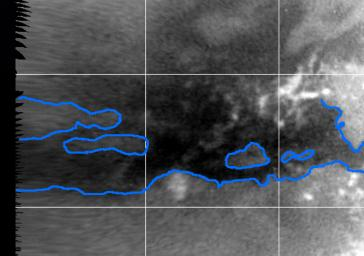













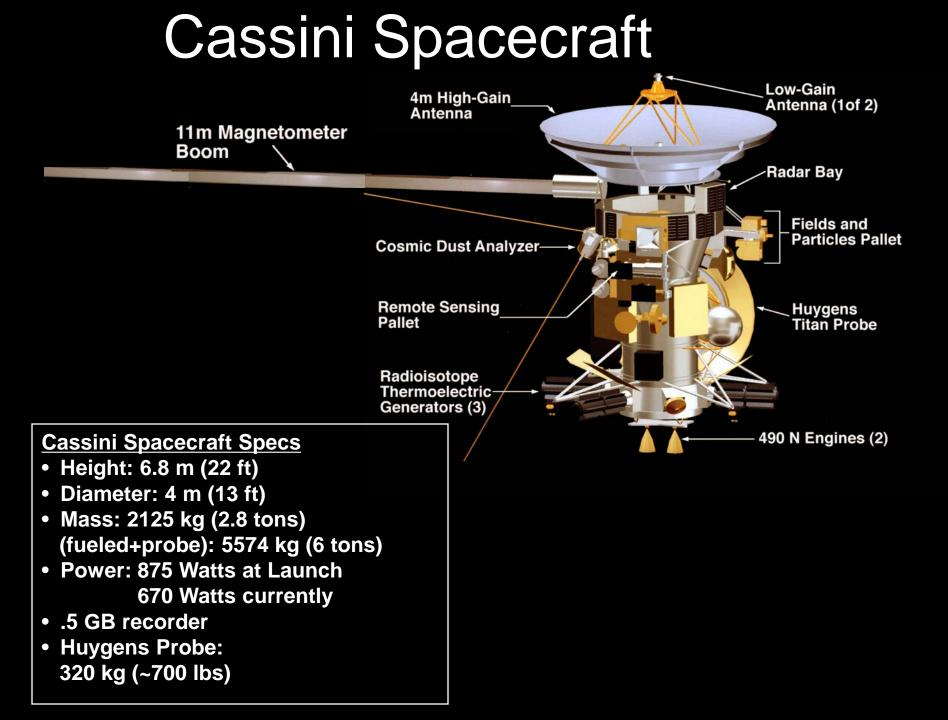
# Hot Off The Press! Hyperion!



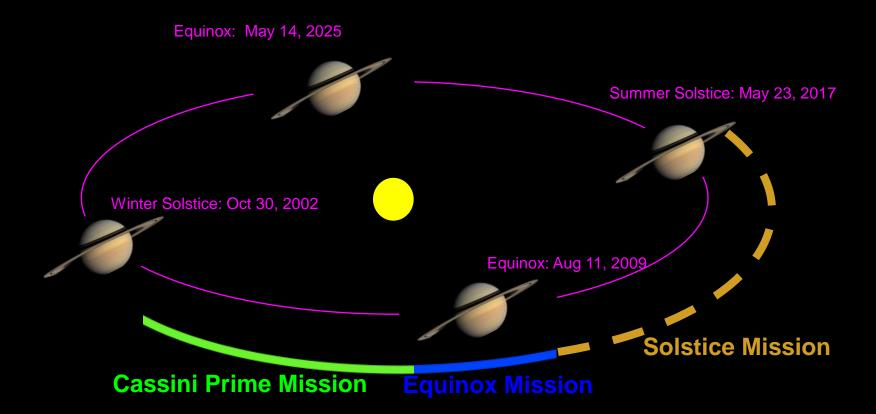
# Come join us! http://saturn.jpl.nasa.gov



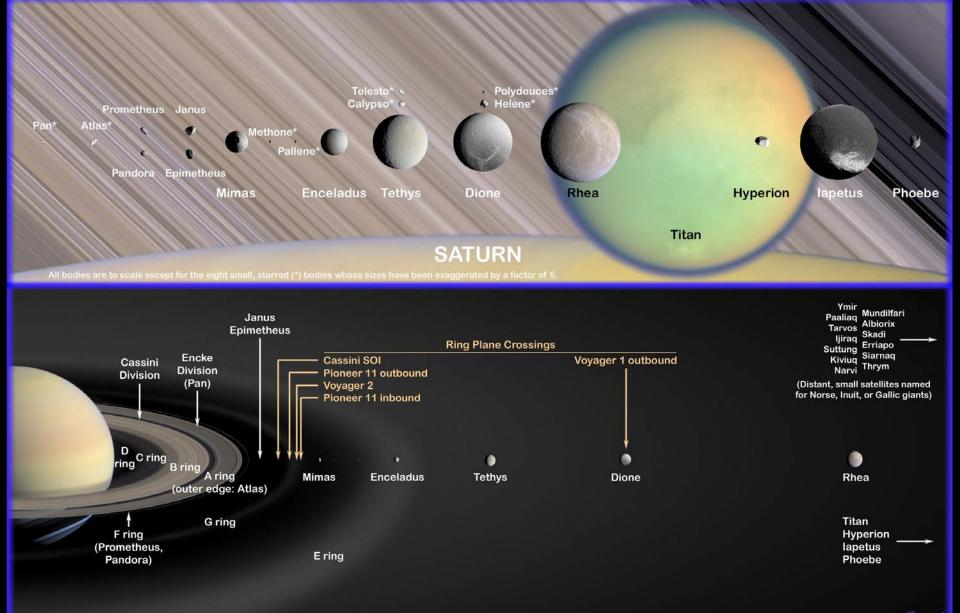
# **Backup Slides**



## Saturn Year



### THE SATURNIAN SYSTEM



Oscal

# Cassini Orbiter & Huygens Probe






#### Cassini Spacecraft Specs

- Height: 6.8 m (22 ft)
- Diameter: 4 m (13 ft)
- Mass: 2125 kg (2.8 tons) (fueled+probe): 5574 kg (6 tons)
- Power: 875 Watts at Launch 670 Watts currently
- .5 GB recorder
- Huygens Probe: 320 kg (~700 lbs)

# The 12 Orbiter Instruments



**Cassini Instruments:** 

Optical Remote Sensing (ORS)

CIRS: Composite Infrared Spectrometer ISS: Imaging Science Subsystem UVIS: Ultraviolet Imaging Spectrograph VIMS: Visual and Infrared mapping Spectrometer

<u>Microwave Remote Sensing</u> RADAR: Cassini Radar RSS: Radio Science Subsystem

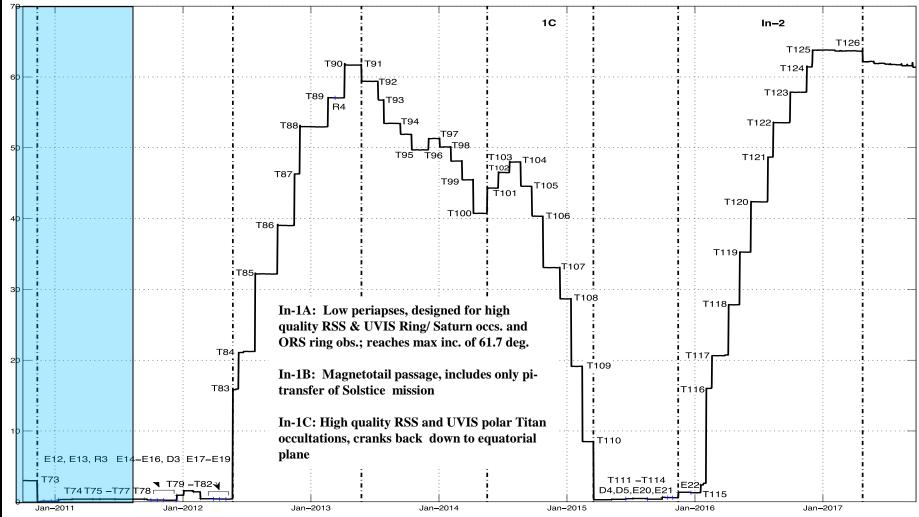
Magnetospheric and Plasma Science (MAPS) CAPS: Cassini Plasma Spectrometer CDA: Cosmic Dust Analyzer INMS: Ion and Neutral Mass Spectrometer MAG: Magnetometer MIMI: Magnetospheric Imaging Instrument

**RPWS: Radio and Plasma Wave Science** 

Launched on October 15, 1997 from KSC 7 year cruise on **VVEJGA** trajectory Second Venus Swingby June 24, 1999 Saturn Arrival July 1, 2004 Earth Orbit Deep Space Maneuver December 1998 Launch October 15, 1997 Jupiter Swingby December 30, 2000 Earth Swingby August 18, 1999 First Venus Swingby Launch to 1st Venus Swingby April 26, 1998 1st Venus Swingby to 2nd Venus Swingby 2nd Venus Swingby to Earth Swingby, Past Jupiter to Saturn

### **Solstice Mission Inclination Picture**

#### The last year



#### SCIENCE - Titan's Science Objectives SCIENCE SCIENCE - Saturn's Magnetosphere Science Objectives

The Science objectives of Titan include the

1 Determine the me

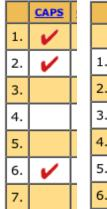
The science The science objectives of Saturn's magnetosphere are as follow

1.		nine the mo	SCIENCE -	1. Dete		
2.	Dete	SCIENCE	The science (	geolo		
	the a	Saturn's sc	The belefield	2. Defir		
3.	Obse gase: sourc	1. Detei comp	<ol> <li>Study ( respon</li> </ol>	have surfa		
	of su aeros	2. Meas wave	2. Map th	3. Inve: surfa		
4.	Meas	to se	<ol><li>Investi</li></ol>	rich		
5.	circu Dete	3. Detei atmo	includi	melt		
5.	chara	4. Study	4. Detern	4. Dete		
6.	Inves	ionos	in the	struc		
	neutr	5. Detei Satur	5. Study 1	5. Inve		
7.	Dete brigh		ionospl	syste		
The f	ollowi	6. Inves The followi	The following	The follow		

 Determine the configuration of Saturn's magnetic field, w symmetrical with Saturn's rotational axis. Also study its modulation of Saturn kilometric radiation - a radio emiss believed to be linked to the way electrons in the solar w magnetic field at Saturn's poles.

- Determine the current systems, composition, sources an electrons and protons in the magnetosphere.
- Characterize the structure of the magnetosphere and its solar wind, Saturn's moons and rings.
- Study how Titan interacts with the solar wind and with the Saturn's magnetosphere.
- Investigate interactions of Titan's atmosphere and exosp surrounding plasma.

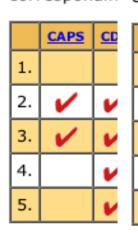
The following table shows which instruments on the spacecraft corresponding science objectives above.

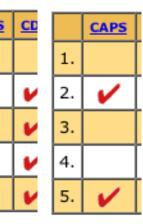


correspond



correspond

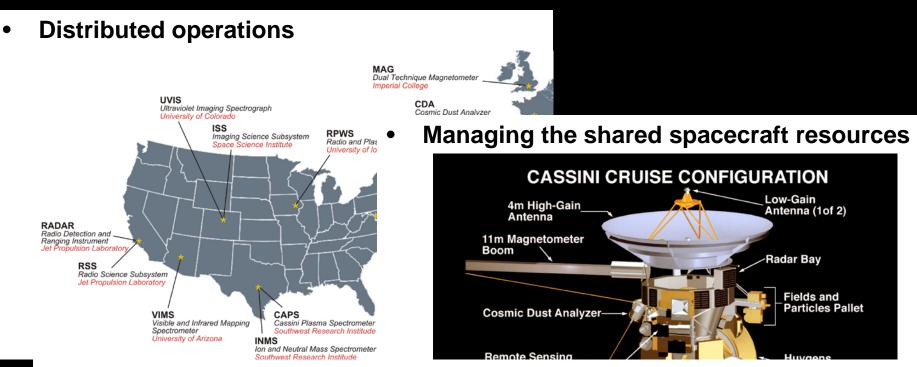




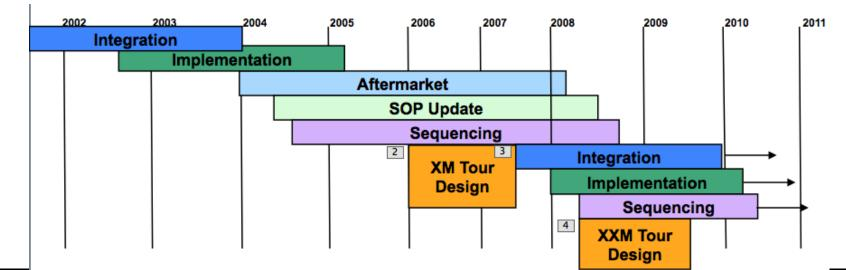
		<u>CAPS</u>	<u>CDA</u>	<u>CIRS</u>	INMS	<u> ISS</u>	MAG	MIMI	RADAR	<u>RPWS</u>	RS
	1.						~			~	
_	2.	~					~	~		~	
	3.	~					~	~		~	
	4.	<			~		~	~		~	~
	5.	<			~		~	~		V	<


correspondin correspond

### Three things that make Science Planning Hard...



Intense science planning





SSR overruns are identified and data volume is cut

These steps are repeated until all issues are resolved.

