- 1 Titan Book
- 2 Tutorial on detector images

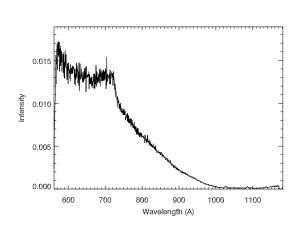


FIGURE 1: Spectra

body phase angle (d	eg): 159.4
distance (km):	66165.
Lon sub-s/c (180E):	341.3
Lat sub-s/c:	2.1
xbin:	1
ybin:	1
xmin:	0
xmax:	1023
ymin:	2
ymax:	61
integration (sec):	240

FIGURE 2: Geometry data




FIGURE 3: first sample




FIGURE 5: sample 3/4




Figure 4: sample 2/4


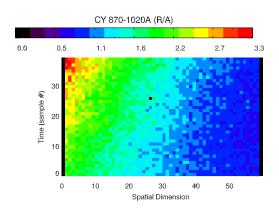
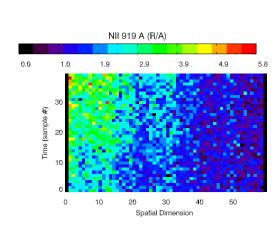
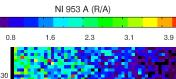


FIGURE 6: last sample

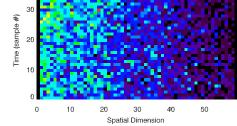




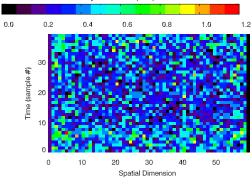


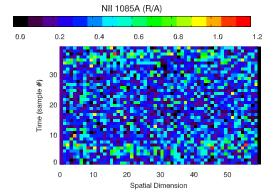
4.7

0.0

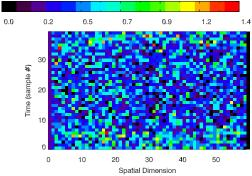












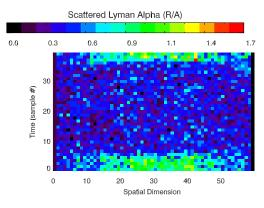


FIGURE 7: Panel of 7 detector images

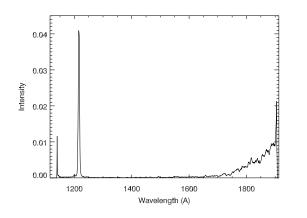


FIGURE 8: Spectra

g): 159.4
66165.
341.3
2.1
1
1
0
1023
2
61
240

FIGURE 9: Geometry data




FIGURE 10: first sample




FIGURE 12: sample 3/4




FIGURE 11: sample 2/4


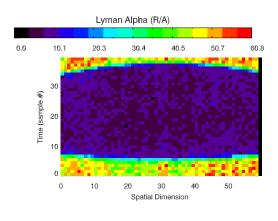

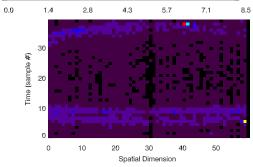
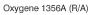


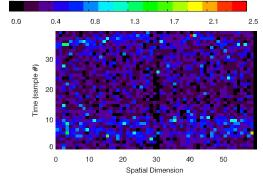
FIGURE 13: last sample



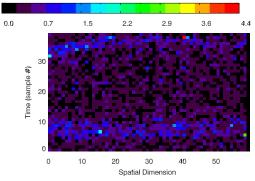


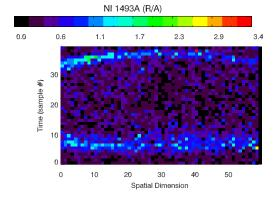




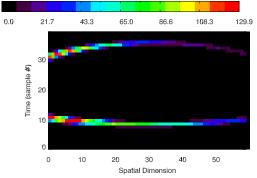


LBH 1464A (R/A)





Reflected Solar 1740 to 1895 A (R/A)



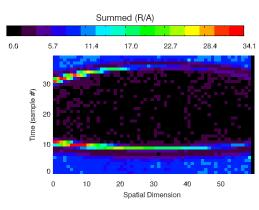


FIGURE 14: Panel of 7 detector images

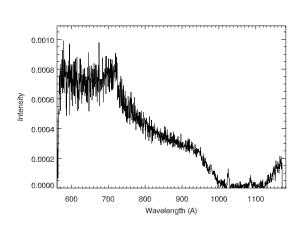


FIGURE 15: Spectra

body phase angle (d	eg): 123.1
distance (km):	66449.
Lon sub-s/c (180E):	209.3
Lat sub-s/c:	-0.7
xbin:	1
ybin:	1
xmin:	0
xmax:	1023
ymin:	2
ymax:	61
integration (sec):	240

FIGURE 16: Geometry data




FIGURE 17: first sample




FIGURE 19: sample 3/4




FIGURE 18: sample 2/4

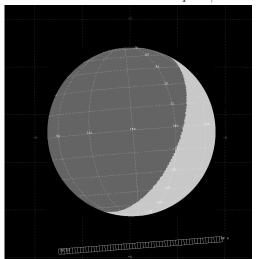
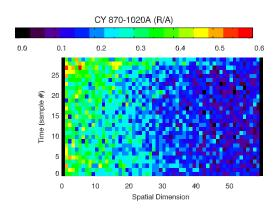
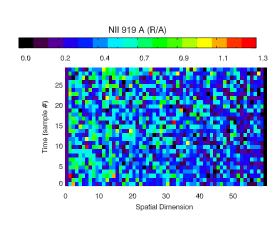
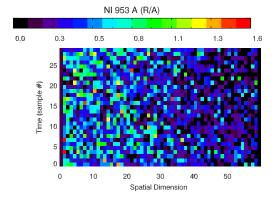


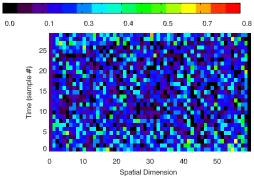
FIGURE 20: last sample

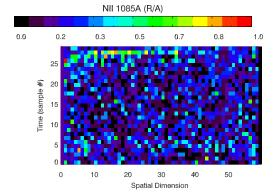




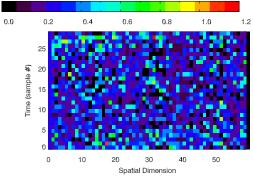












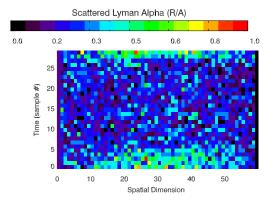


FIGURE 21: Panel of 7 detector images

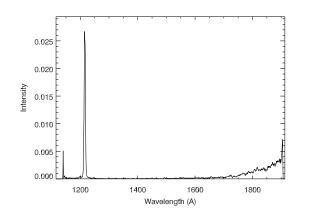


FIGURE 22: Spectra

Lon sub-s/c (180E):	209.3
Lat sub-s/c:	-0.7
xbin:	1
ybin:	1
xmin:	0
xmax:	1023
ymin:	2
ymax:	61
integration (sec):	240

body phase angle (deg):

distance (km):

123.1

66449.

FIGURE 23: Geometry data




FIGURE 24: first sample




FIGURE 26: sample 3/4




FIGURE 25: sample 2/4


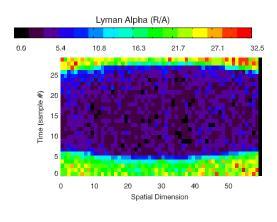
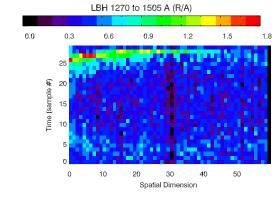
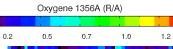


FIGURE 27: last sample

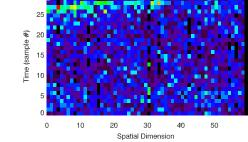




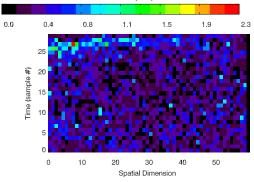


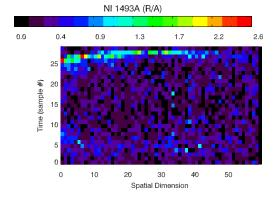
1.5

0.0

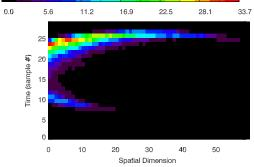


LBH 1464A (R/A)





Reflected Solar 1740 to 1895 A (R/A)



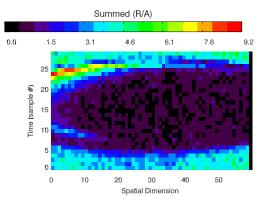


FIGURE 28: Panel of 7 detector images